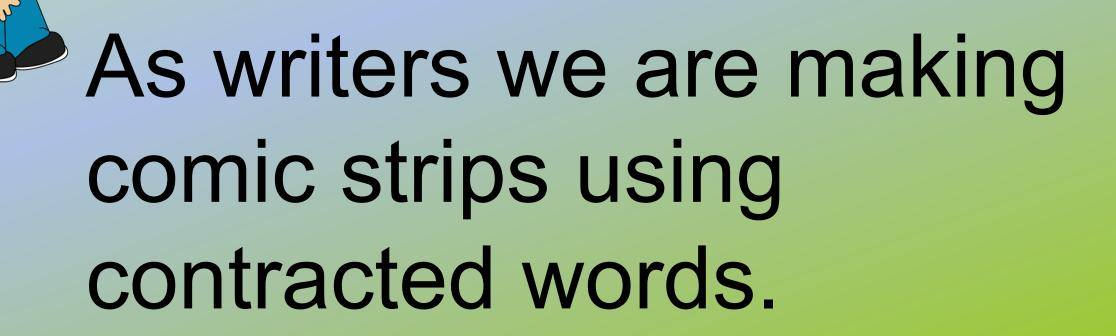




English - Home Learning
Summer Two - Week Two
Year Two
Supertato



### This week we are going to practise:

- Composing a story which with coherence
- Using contracted words in our writing
- Writing in the past tense


You can download all the resources that you need from our website.

www.walter.wokingham.sch.uk



## Supertato

For this weeks work you will need to watch or read Supertato. If you have a copy at home then this is great. If not, you can watch Mrs McDonough read the story on our Walter Tube channel by going to <a href="https://youtu.be/dcyWkC6DUIA">https://youtu.be/dcyWkC6DUIA</a>



## Monday - planning

This week you are going to make your own comic strip. You will need to create your own superhero based on Supertato, for example Supercarrot, Superbrocolli or Superonion etc. If you have any vegetables at home you could even create a real version of your superhero. You will also need to create a villain and a dilemma. A dilemma is a problem that the villain has caused, perhaps your villain is trying to put all the fruits into a blender, trying to bake all the peppers or throwing all the vegetables into the food waste bin. Use the plan on the next page to help you with this.



Hero	Villain			
Dilemma				

# Tuesday – apostrophes for contraction and verbs in the past tense.

Today you are going to learn about apostrophes for contraction. Mr Lee has made a guide about apostrophes for contraction and verbs in the past tense. Ask an adult to go through these with you. You will find the guides by visiting:

https://www.walter.wokingham.sch.uk/website/phase 6 and grammar

Choose the ones Apostrophes for Contraction.pdf and Verbs in the Past Tense.pdf

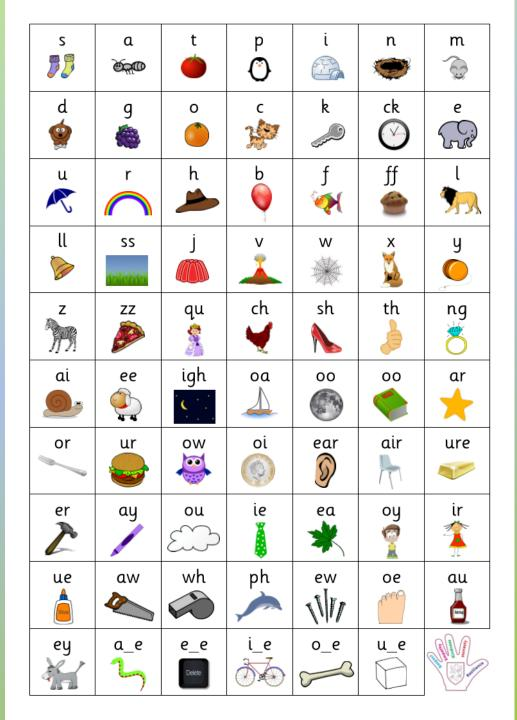
When you have learned all about these you could make a list of these words to help with your writing later in the week.

## Wednesday, Thursday and Friday

Over the next three days you are going to make a comic strip for Supertato. We often use contracted words in speech. Make speech bubbles and write captions or short sentences that are in the past tense below the pictures in your comic strip. This is very similar to the Gruffalo comic strips that we made earlier in the year. You have 8 cells across two pages to spread your comic strip out. Remember to use the phonics mat if you need help with any spellings or ask a grown up for help! Take your time and do not rush your comic strips.

Don't forget you can send pictures of your completed work in to school and we'll put it on our website.

Keep your comic strip somewhere safe, because you'll need it for next week!



### Common Exception Words

I	no	the		to		go	into
he	are	she		he	r	we	was
me	all	be		the	ey.	you	my
said	littl	little		have		one	like
were	so	so		there		do	what
some	whe	when		come		out	oh
Mrs	Mr	Mr		people		heir	called
looked	aske	d	col	uld			

### Conjunctions

but	if	when
because	or	and

